


# How to Measure Network Flexibility? A Proposal for Evaluating Softwarized Networks

Wolfgang Kellerer

Technical University of Munich

KTH Stockholm, Sweden June 18-22, 2018

with PhD students and postdocs
A. Basta, A. Blenk, P. Babarczi, M. He
P. Kalmbach, M. Klügel, A. Martinez,
J. Zerwas

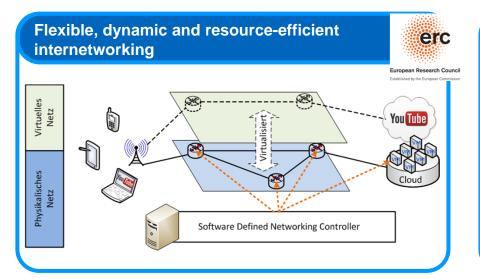


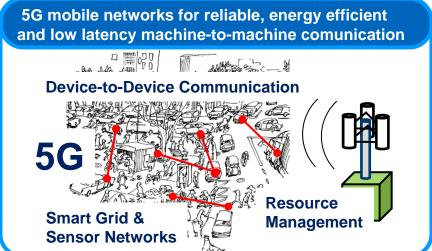




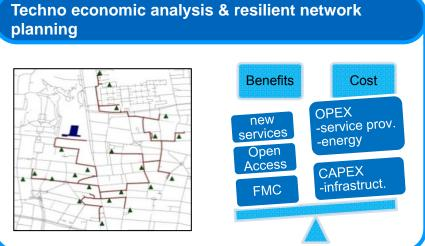
#### **Research @ Chair of Communication Networks**

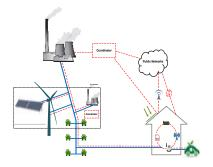














#### before we start measuring



# Why is flexibility important?

- Evolution tells us that the more flexible species can better survive
- What about networks? Will they survive?




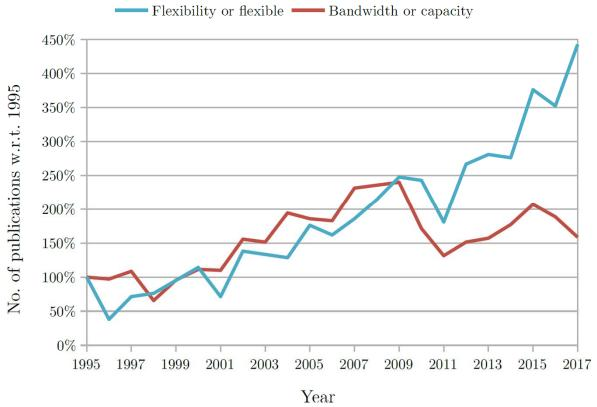
Image source: http://www.paleoplan.com

- So far less <u>explicitly</u> addressed: <u>flexibility</u> and hence <u>adaptation</u>
- Today, we will ...
  - ... present our definition of network flexibility and a flexibility measure, ...
  - ... give concrete use cases of how to apply ...
  - ... and show ML and *empowerment* methods to speed up adaptations

#### What does literature say about flexibility?



Flexibility is gaining increasing attention and importance



Evolution of the number of publications containing the words "flexible" or "flexibility" in contrast with those containing "bandwidth" or "capacity" in four major IEEE journals and magazines on communication, with respect to the number of publications in 1995.

#### Towards softwarized networks



The Internet is able to adapt its resources ...

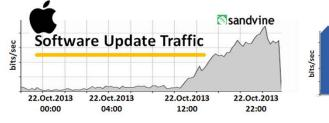
... somehow (best-effort, TCP elasticity, BGP, OSPF)

early-days simplicity

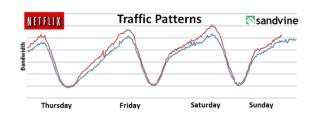
→ complex and ossified network system

very slow adaptation to new requirements

→ reaction to dynamic changes hardly possible







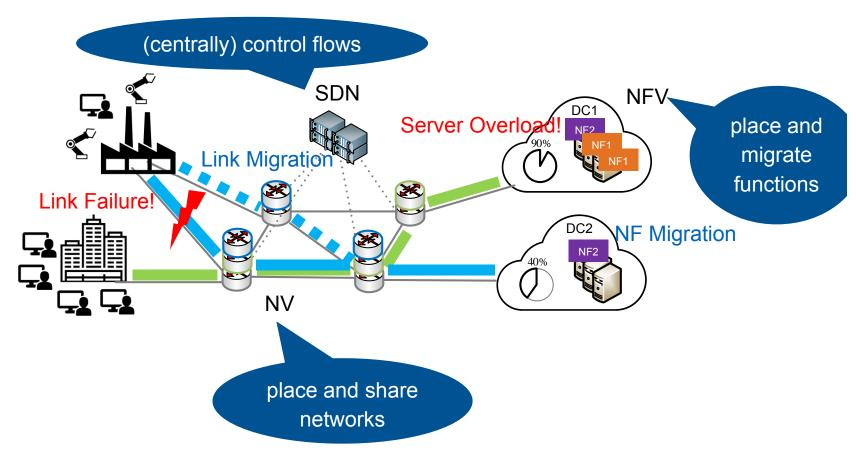
New concepts such as ...



Network Virtualization (NV), Network Function Virtualization (NFV), and Software Defined Networking (SDN)

Softwarized Networks

...promise to create and adapt networks and functions on demand in software



#### All problems solved?



- Are we <u>fully flexible</u> already?
- How far can we go? What is the optimal network design?

#### We need

- a fundamental understanding of how to provide flexibility
- a quantitative measure for flexibility pro and contra certain designs

For networks, **flexibility** = ability to *support new requests* to change design requirements (traffic pattern, latencies,...) in a *timely* manner via adaptation of resources (topology, capacity, ...) if needed

This work is part of a project that has received funding from the European Research Council (ERC) under the European Union's Horizon 2020 program grant agreement No 647158 – FlexNets (2015 – 2020).





#### Why do we think flexibility analyis is important? TITT

- Enables operators to cover the future!
  - react to regulatory changes and fast arrival of new technologies
- A key decision factor between network designs
  - can be a tie-breaking decisive advantage for a certain network design
- For research and development
  - which technical concepts lead to more flexibility in network design?
    - → optimize networks for flexibility
    - → design guidelines for more flexible networks

SoA: lack of a concrete definition and a quantitative analysis!

## How to define network flexibility? [3]



For network systems, **flexibility** = ability to *support new requests* to change design requirements (traffic pattern, latencies,...) in a *timely* manner via adaptation of resources (topology, capacity, ...) if needed

#### System?

communication network (topology, flows, node functions, resources)
 serving a certain objective (e.g. highly reliable communication)
 Note: in most cases, flexibility is not the objective

#### Request?

"new challenges", e.g., new flows, new (virtual) topology or new latency requirements
 Note: explicit list or via a distribution (e.g. flow arrivals)

So: the more requests are supported the more flexible a system is?

#### Time?

#### How to define network flexibility?



For network systems, **flexibility** = ability to *support new requests* to change design requirements (traffic pattern, latencies,...) in a *timely* manner via adaptation of resources (topology, capacity, ...) if needed

#### System?

• communication network (topology, flows, node functions, resources) serving a certain objective (e.g. highly reliable communication)

#### Request?

• "new challenges", e.g., new flows, new (virtual) topology or new latency requirements

#### Time?

the network may need to adapt the state of the topology, flows, functions,
 or resources → it should meet a time constraint

#### step back and reconsider



# Flexibility is important

network softwarization (SDN, NFV, NV) provides flexibility

# Flexibility definition is important

- for a meaningful system analysis and comparison
- to design for flexibility
- how to quantify?

## We need a measure

## more ingredients needed



before we can come up with a measure, more context needs to be considered:

- is flexibility a simple singular measure?
- what trade-offs that come with flexibilty need to be considered?

#### Flexibility aspects

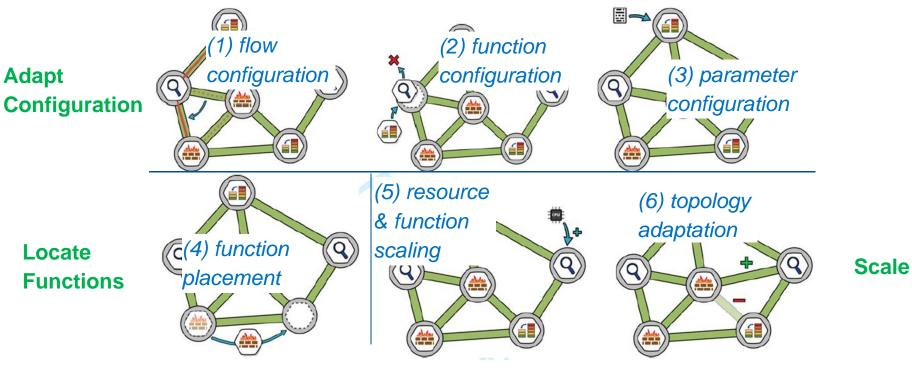


no single quality indicator for a Quality of Flexibility (QoF)

similar to QoS: to be regarded by case

we propose: *flexibility aspects* [1, 3]

• similar as we do with QoS (rate, delay, throughput, jitter,...)



[3] W. Kellerer, A. Basta *et al.*, "How to measure network flexibility? A proposal for evaluating softwarized networks," *IEEE ComMag*, 2018.

[2] W. Kellerer, A. Basta, A. Blenk, Using a Flexibility Measure for Network Design Space Analysis of SDN and NFV, SWFAN'16, IEEE INFOCOM Workshop, April 2016.

#### Flexibility aspects to technolgies mapping



- SDN: is about flow control, also supports network resources scaling
- NFV: targets flexible placement, degrees of freedom in configuration and function scaling
- NV: targets flexible (virtual) topologies, also provides degrees of freedom for configuration and scaling of these (virtual) networks

Aspect (see Sec. III-B)	SDN	NFV	NV
Flow Configuration: flow steering	•		
Function Configuration: function programming		•	
Parameter Configuration: change function parameters		•	•
Function Placement: distribution, placement, chaining		•	•
Resource and Function Scaling: processing and storage capacity, number of fuctions	•	•	•
Topology Adaptation: (virtual) network adaptation			•

#### Cost vs. Flexibility



- Flexibility has to be evaluated against cost
- It is not clear if flexibility adds more cost overhead
- A flexible system can also achieve cost savings on the longer run
- → trade-off needs to be studied and evaluated
- We need to consider <u>all</u> different cost factors

Resources (CAPEX)	Operation (OPEX)	Adaptation/Migration	SLA
resource overhead	control, data plane throughput	synchronization overhead	fines
network complexity	control, data plane latency	configuration latency	flow interruption
software complexity	energy consumption	topology adaptation latency	network interruption

[3] W. Kellerer, A. Basta et al., "How to measure network flexibility? A proposal for evaluating softwarized networks," IEEE ComMag, 2018.



how to quantify?

## We need a measure!

• Let's start with a qualitative measurement exercise first

#### Flexibility qualitative measure exercise





**Fixed-set tool** 

**Re-configurable tool box** 

- Which tool is more flexible?
  - re-configuration shows more potential to be more flexible
- When can both exibbit the same flexibility?
  - maybe there is no need to change → probability of requests make a difference
  - maybe both cannot satsify my requests → infeasible
- When can the re-configurable tool be less flexible?
  - adaptation time → might make the re-configurable object not very useful

# Flexibility Measure – Proposal



constraint on max.

 $\varphi_{T}^{aspect}(S) = \frac{|supported \ new \ requests \ within \ time \ constraint \ T|}{|given \ new \ requests|}$ 

 fraction of the number of new requests that can be supported in a time interval T of all given new requests [3]

$$\varphi_{T}$$

$$\varphi_{T}$$

$$100\%$$

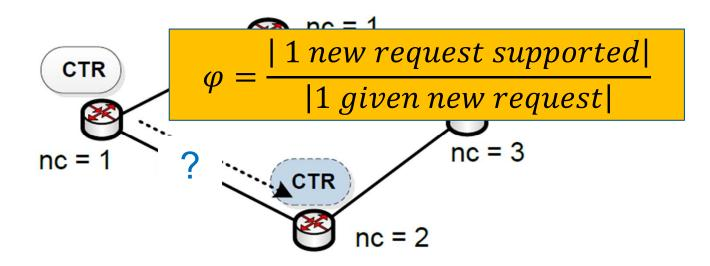
$$|given new requests|$$

$$T$$

# A simple illustration (1)



- New request to an SDN network: Controller Capacity (cc) is increased
- Can such new request be supported?
   e.g. by migrating the controller to a node with higher Node Capacity (nc)
- BUT: migration time cannot exceed "1 hop" (T)



# A simple illustration (2): more requests





## step back and reconsider



# We have a measure

How to validate this measure?

## FlexNets Project Goals



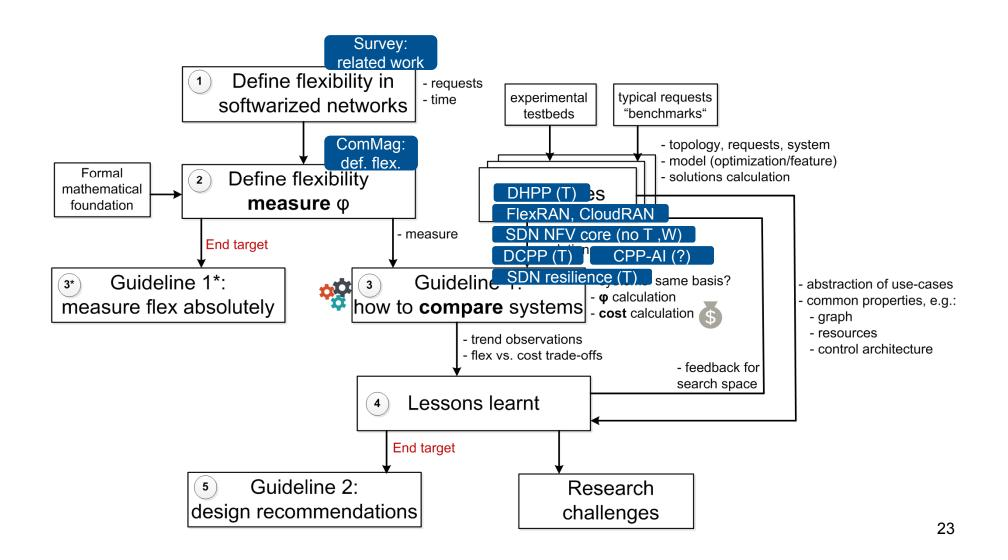
- EU ERC Consolidator Grant (5 years)
- Project runs from September 1, 2015 August 30, 2020
  - March 2018: mid project

Arsany Basta
Peter Babarczi
Andreas Blenk
Mu He
Patrick Kalmbach
Johannes Zerwas
Markus Klügel
Alberto Martinez Alba
Wolfgang Kellerer

- What should we have at the end?
  - a clear <u>definition of flexibility</u> in communication networks with a focus on softwarized networks
  - -a measure for flexibility (and a procedure for how to use it)
  - -a set of design guidelines for flexible network system designs

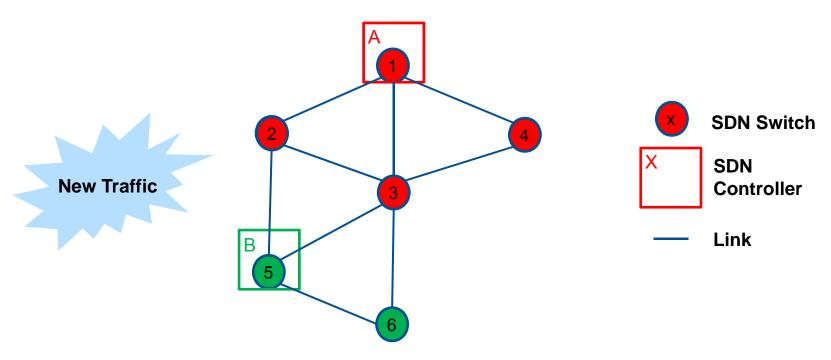
#### FlexNets Project Overall Approach





#### Case study 1: Dynamic Controller Placement IIII





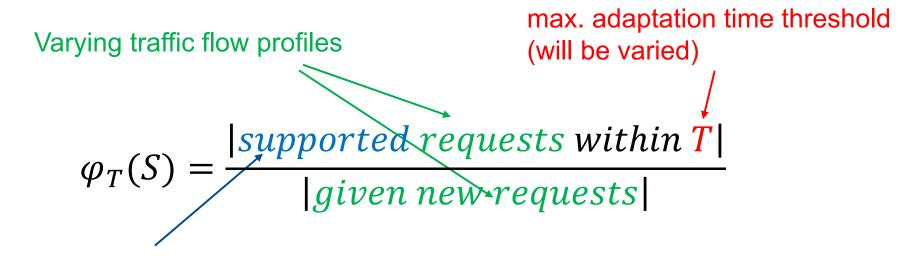
- Traffic fluctuations require control plane to adapt in order to achieve better control performance → Dynamic Control Plane [4]
  - SDN controller migration
  - SDN switch reassignment

Case Study	Flexibility Aspect	New Request	Flexibility Measure	System Objective	Cost in focus
dynamic SDN controller placement	function placement	new flow arrival (from distribution)	fraction of successful controller placements	control performance: (min. avg. flow setup time)	operation latency (OPEX): avg. flow setup time

#### Case study 1: Dynamic Controller Placement



Application of the flexibility measure

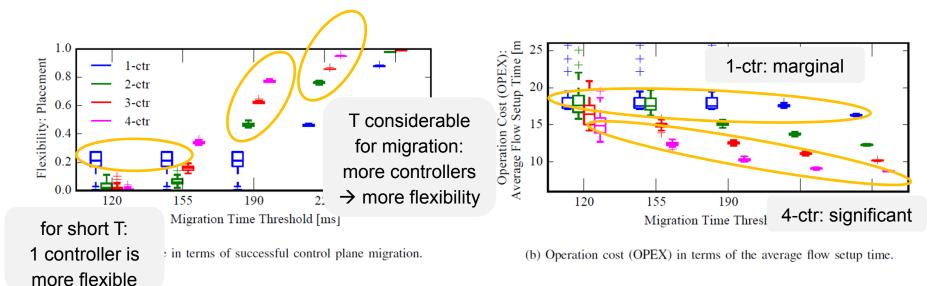


SDN controller migration and switch reassignment can be done within T

- Flexibility → Migration Success Ratio
  - Calculate controller migration and switch reassignment time T\_migration
  - If T\_migration smaller than T → count as a supported request

## Case study 1: Dynamic Controller Placement | IIIII





- intuitive More controllers (larger migration time threshold) → higher flexibility
- Single controller case: more flexible for tight time threshold as probability that single controller stays in optimal location is high
  - 1 controller → marginal performance improvement vs. adaptation T
  - 4 controllers → significant performance improvement vs. adaptation T
  - However, if we consider all cost factors, we can reach a trade-off!

## Case study 2: SDN Resilience



- Flexibility aspect of flow configuration for a resilience scenario in an SDN network under a given recovery time threshold T [3].
- Compare 3 systems: 1:1 protection vs 1+1 protection vs restoration
- New requests: all possible single and dual link failures
- Objective: system recovery
- Flexibility measure: fraction of recoverable failures

Case Study	Flexibility Aspect	New Request	Flexibility Measure	System Objective	Cost in focus
failure recovery in SDN (protection vs. restoration)	flow configuration	all possible single and dual failures	fraction of recoverable failures	system recovery: (single and dual failures)	resources overhead (CAPEX): node and link reservation

# Case study 2: SDN Resilience



#### 1:1 protection

- primary and backup paths pre-calculated
- backup path is inactive
- need switching time between primary and backup in case of a failure

#### 1+1 protection

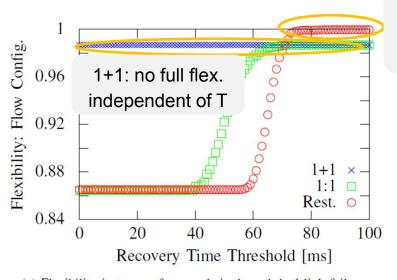
- primary and backup paths pre-calculated
- primary and backup paths are both active
- recovery time is almost instantaneous!

#### Restoration

- no backup path in advance
- switch detect failure → controller informed → re-routes affected flows
- recovery time is very critical

# Case study 2: SDN Resilience





restoration: full flex. needs enough T

	Resources Cost (CAPEX)		
	Node reservation:	Link reservation:	
	Avg. number of flow table entries	Number of required links	
1 + 1	11.78	13038	
1:1	11.78	13038	
Rest.	5.05	5400	

(a) Flexibility in terms of covered single and dual link failures.

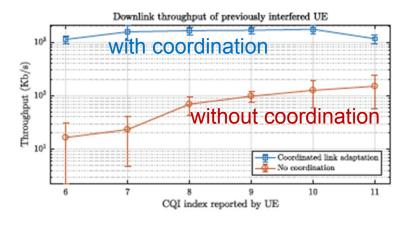
(b) System resources cost (CAPEX) in terms of nodes and links used for reservation.

- +1 can not reach full flexibility
- However, 1+1 is obviously **independent** of **recovery time**Restoration can cover **all failures** if given enough recovery time
  - Protection imposes more than 2x capex overhead than restoration
  - Again, if we consider all cost factors, we can reach a trade-off!

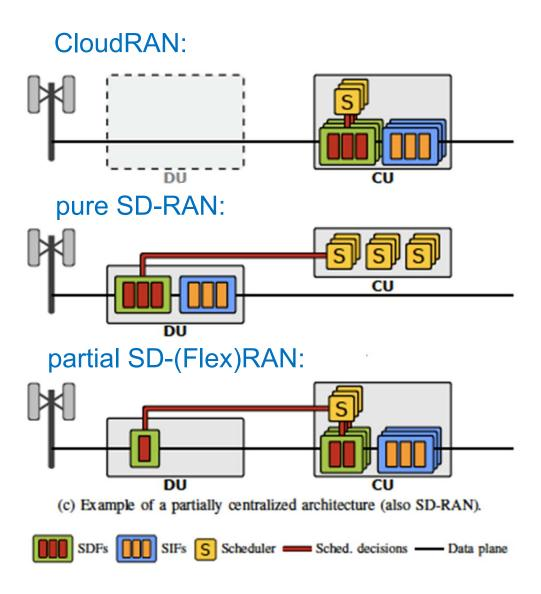
#### Case study 3: FlexRAN (ongoing work)



- Radio Access Network plus SDN/NFV
  - → unexplored flexibility
- our use case: coordinated scheduling
- initial results: PoC



 next: quantify flexibility flexibility: ratio of successful handling of request



# Lessons learnt → design guidelines (so far intuitive)



- A graph with a high node degree is highly flexible?!
- Distributed cloud data centers offer more flexibility to VNF chaining?!
- Coordination between cell schedulers provides more flexible resource allocation using information from multiple cells?!
- Decoupling data and control planes is highly flexible?!

... however, to what extent?

... at which point would these guidelines are not valid anymore?

#### step back and reconsider



- One way to measure flexibility
   so far only relatively between multiple systems
- Results can be less intuitive than one might think
- Flexibility tends to decrease cost but also comes at a cost
- Measure can be used to design for flexibility

## Ongoing work: Optimize for Flexibility $\varphi$











Optimize for performance metric (e.g. latency and throughtput), quantify flexibility value

Optimize for flexibility metric, decide system design parameters (e.g., bandwidth, # base stations, etc.)

#### Use Case: Dynamic Controller Placement Problem

- Requests: traffic profiles with target average flow setup time
- Objective: max. flexibility (success: # accomodated traffic profiles)
- Design parameters: # data centers and their locations

#### step back and reconsider



- One way to measure flexibility
   so far only relatively between multiple systems
- Results can be less intuitive than one might think
- Flexibility tends to decrease cost but also comes at a cost
- Measure can be used to design for flexibility
- Design methods to improve flexibility (based on AI)
  - adaptation time speedup through machine learning
  - empower a network

#### **Speedup adaptation time**



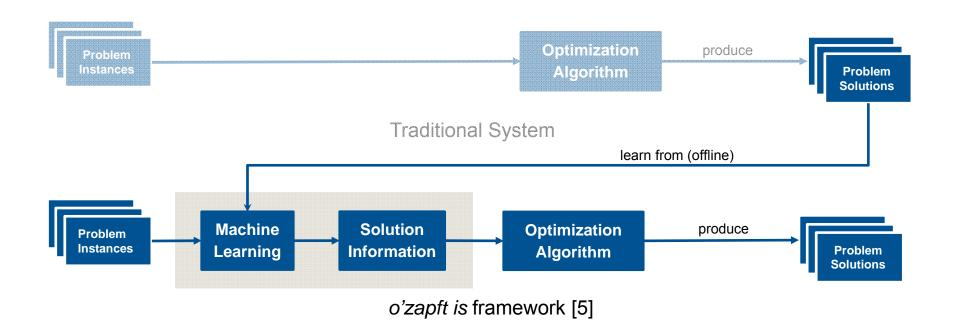
- Adaptation time is very important for a flexibility measure
- Adaptation examples:
  - Function placement, e.g., SDN controller
  - (re-)embedding of virtual networks/flows, e.g. for resilience
- How can we speedup?
- Yet another heuristic for a specific case study?

#### We propose:

- Keep your favourite optimization algorithms and
- Boost your network algorithm with ML preprocessing

# How can we boost the solving of the related optimization problems?





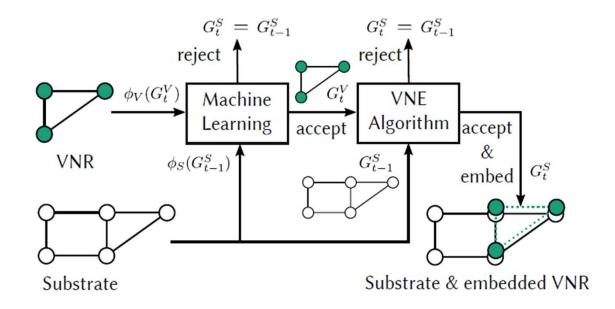
State-of-the-art: Neglects produced data!

Idea: Use problem/solution data generated by algorithms regularly solving problems

[5] A. Blenk, P. Kalmbach, S. Schmid, W. Kellerer: *o'zapft is: Tap Your Network Algorithm's Big Data!* ACM SIGCOMM 2017 Wrksp. on Big Data Analytics and Machine Learning for Data Communication Networks (Big-DAMA), 2017.

# Case Study: Predicting Acceptance Probabilities of VNE Requests

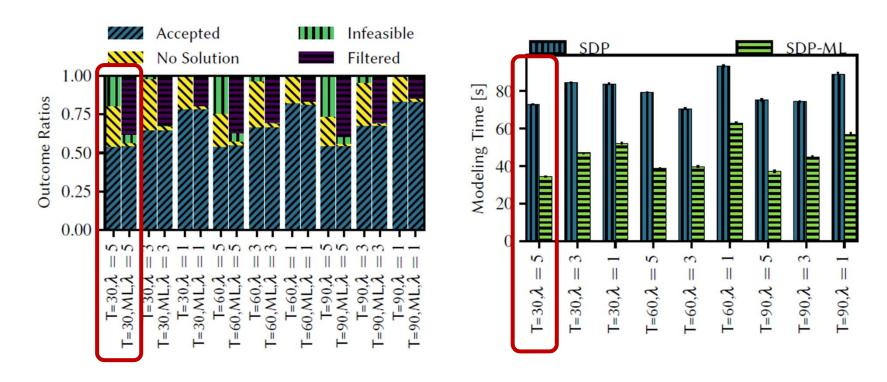




- Supervised learning: use data with accepted and rejected requests! Offline training!
- Recurrent neural network (RNN) for classification
- Filter infeasible and requests with unacceptable algorithm runtime ("no solution")

# Can we speed-up optimal algorithms using admission control?



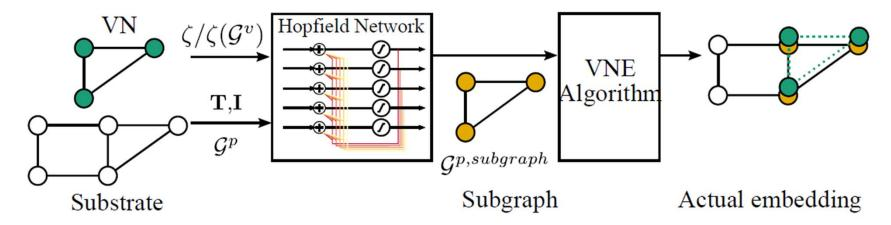


Efficient Filtering of infeasible and unacceptable requests Efficient saving of model creation time

#### **Latest Results: Neurovine [6]**



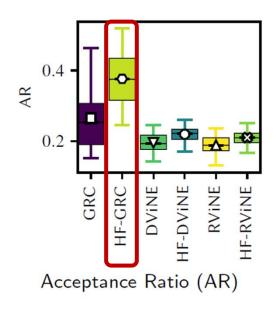
Hopfield neural network to preprocess (subgraph extraction) VNE algorithms – tailored filtering

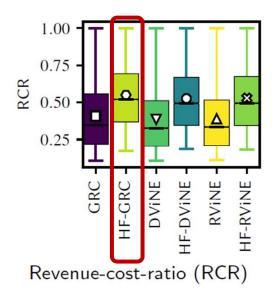


 Idea: Extract subgraph with physical nodes close to each other and high available capacities

# **Neurovine: Efficiency on Real Network Topologies**







- VNE algorithms (GRC, DViNE, RViNE) vs. Hopfield variants (HF-GRC, HF-DViNE, HF-RViNE)
- NeuroViNE accepts more networks with less costs

#### **Empower your network**



recent emergence of *self-driving* networks (Rexford, Feamster): networks which measure, analyze and control themselves in an automated manner, reacting to changes in the environment (e.g., demand), while exploiting existing flexibilities to optimize themselves

(self-)optimizations shall also prepare for possibly unexpected events → preparedness → flexibility

#### We propose:

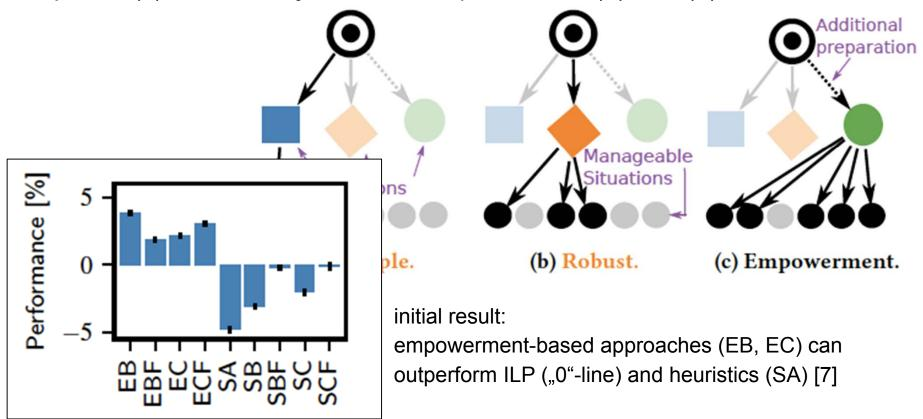
use empowerment for preparedness
 (information-theoretic measure to quantify the influence of an agent on its environment, e.g. used in robotics)

[7] P. Kalmbach, J. Zerwas, P. Babarczi, A. Blenk, W. Kellerer, S. Schmid: *Empowering Self Driving Networks*, accepted for ACM SIGCOMM 2018 workshop on self-driving networks August 2018.

## **Empowering Self Driving Networks**



empowerment: quantify the influence of an agent on its environment: agent (several actuators, 1 sensor) restructures networks to maximize options (c) - <u>not</u> an objective as in optimization (a) and (b)



[7] P. Kalmbach, J. Zerwas, P. Babarczi, A. Blenk, W. Kellerer, S. Schmid: *Empowering Self Driving Networks*, accepted for ACM SIGCOMM 2018 workshop on self-driving networks August 2018.

# **Key Takeaways & outlook**



#### Flexibility matters!

We propose a

#### definition and measure for flexibility

- to compare flexible systems
- to explicitly design for flexibility
- Adaptation/optimization time is important for flexible systems
   Speedup optimization algorithms through
   Machine Learning-based preprocessing
- Recent work: Empowerment concept to design for flexibility

#### References



- [1] Sdxcentral. Carriers 5G Plans are Rooted in SDN/NFV, says Ixia Survey. [Online]. Available:https://www.sdxcentral.com/articles/news/carriers-5g-plans-rooted-sdnnfv-says-ixia-survey/2017/09/?c action=related articles
- [2] W. Kellerer, A. Basta, A. Blenk, Using a Flexibility Measure for Network Design Space Analysis of SDN and NFV, IEEE INFOCOM Workshop, SWFAN'16, SF, USA, April 2016.
- [3] W. Kellerer, A. Basta *et al.*, "How to measure network flexibility? A proposal for evaluating softwarized networks," *IEEE Communications Magazine*, 2018.
- [4] M. He, A. Basta, A. Blenk, W. Kellerer, *How Flexible is Dynamic SDN Control Plane?*, IEEE INFOCOM Workshop, SWFAN'17, Atlanta, USA, May 2017.
- [5] A. Blenk, P. Kalmbach, S. Schmid, W. Kellerer: o'zapft is: Tap Your Network Algorithm's Big Data! ACM SIGCOMM 2017 Wrks. on Big Data Analytics and Machine Learning for Data Communication Networks (Big-DAMA), 2017.
- [6] Andreas Blenk, Patrick Kalmbach, Johannes Zerwas, Michael Jarschel, Stefan Schmid, Wolfgang Kellerer: NeuroViNE: A Neural Preprocessor for Your Virtual Network Embedding Algorithm IEEE INFOCOM 2018 (main conference), Honolulu, HI, USA, April 15-19, 2018.

#### **Abstract**



In order to address network dynamics and highly varying requirements, flexibility has emerged as a key property for networks to cope with increasing dynamics and to be prepared for future demands. Softwarized networks including concepts such as Network Virtualization, Software Defined Networking and Network Function Virtualization promise flexibility. However, so far flexibility is mainly used as a qualitative advantage for a certain design choice where the meaning of flexibility is varying a lot in literature. To provide a better understanding of how to design flexible networks, we propose a definition for flexibility and present an approach for a quantitative measure of flexibility in softwarized networks. In our proposal, we refer to flexibility as the ability to support new requests, e.g., changes in the requirements or new traffic distributions, in a timely manner. We illustrate with use case studies for function placement and SDN resilience, how this measure can be used to evaluate and compare different network designs quantitatively. To address adaptation time in flexible networks, we further present approaches to speed up the execution of algorithms based on machine learning. Examples include virtual network embedding and function placement. With our proposed approach for the definition and evaluation of flexibility, we intend to stimulate the discussion towards a more quantitative analysis of softwarized networks and beyond.